Guidelines to good biosecurity in pig farms -for foreign employees

Suojaa SiKana- project Webinar

28.9.2021

Vera Talvitie

Veterinary advisor, DVM

Specialist in Production Animal Medicine

Animal Health ETT ry / Sikava





Frame of the lecture

- 1. Animal Health ETT and Sikava
- 2. ASF and salmonella
- 3. Transmission of diseases and the benefits of disease protection
- 4. External biosecurity
- 5. Internal biosecurity



Animal Health ETT

- Established by companies in the food industry and their producers when Finland joined the EU.
- Maintained by Finnish dairies, slaughterhouses and eggpackers.
- The association promotes the health and welfare of farmed animals
 - by coordinating national animal health care (Sikava)
 - by guiding the import of production animals as well as their semen, embryos and feed



Sikava

- Sikava is a health classification register for pig farms in Finland.
- It was founded in 2003 by slaughterhouse companies in order to replace the separate health classification systems, which were run by different slaughterhouse companies.
- Farms with different health status were separated to organize animal transport logistics. All these classification systems were put together into one voluntary national register, which was named Sikava. It is run by Animal Health ETT.



Health Classification of swineherds in Finland

- The system classifies pig farms into three (4) different categories.
- A farm starts at the basic level and after it has fulfilled certain health criteria, it can be accepted to the **national level**.
 - For the breeding farms there is also a higher level, so called special level, with stricter health and biosecurity criteria.
- National level
 - The farm has to be free of enzootic pneumonia, mange, swine dysentery, atrophic rhinitis and salmonella.

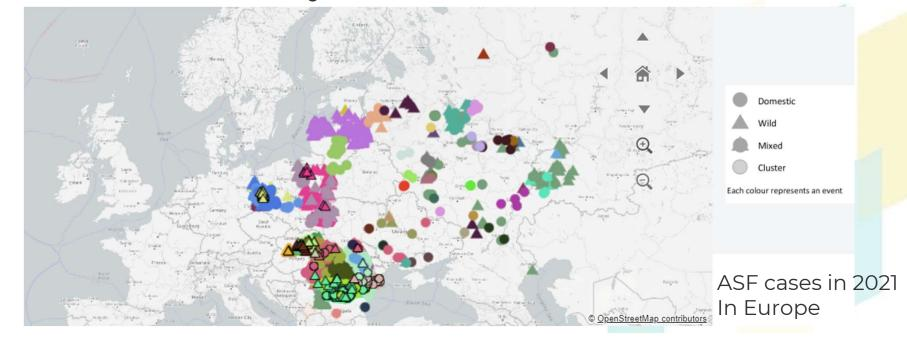
Biosecurity is a big part of this.

- Farmers and farms at national level of classification are obligated to keep the *medication records* in the Sikava system.
- Animal transfer is problematic if the farm is lowered from the national level to the basic level.



Good biosecurity is important in lowering the risks for diseases

- Endemic diseases: for example, pneumonia
- Diseases that are not so common: Salmonella
- More exotic diseases not yet in Finland: ASF





ASF: African swine fever

- Not found in Finland.
- Spreads in Europe.
- Does not infect humans.
- Would cause **major** economical losses for farmers and the meat industry if it would spread to Finland.
- Survives in the environment for a long time.
- Survives in uncooked pork products.
- Spreads for example by pig transport, through feed and by wild boars or contaminated equipment.
- New areas further away are infected often after feeding contaminated waste to pigs.
 - For example, smoked or air-dried pig meat products



ETT advice for foreign workers when travelling

- 48 h rule: wait 48 h before going to work on a pig farm in Finland after coming from abroad.
- All clothes used during the trip are cleaned and the shoes cleaned and disinfected. Go to sauna after returning to Finland, if possible.
 - If you have been in contact with production animals abroad, do not use same shoes or clothes on a farm in Finland.
- Animal origin products are not allowed to be brought from other countries (meat, eggs, milk products, hunting trophies ets.).



Salmonella control in Finland

-differs from most countries

- Infections caused by Salmonella are a major health problem around the world. Finland in addition to other Nordic countries is an exception to this.
- 1. Official Finnish Salmonella control program aims to ensure a low prevalence of salmonella cases in Finland
- 2. Voluntary measures organized by Animal Health ETT and its members



Official salmonella control program

- Actions are always taken (stated in the legislation), when salmonella is detected from feed, animals or foodstuff.
 - Large economical influence for the farmer
 - Restrictions for example to animal transfers and slaughter (heated)

Voluntary salmonella control

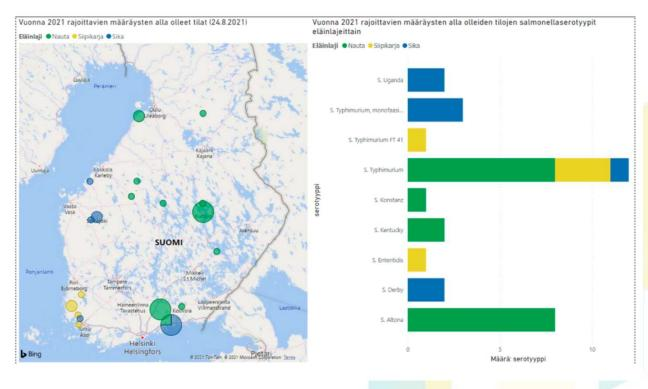
- Fecal samples taken, more than required in the legislation.
- Protection of feed and bedding material from birds and rodents.
- Pursue to find the origin of a possible infection or contamination and to prevent further spread.



Salmonella in pig farms in Finland in August 2021 Salmonella – information

Restrictions due to Salmonella in the Finnish farms 1.1.-24.8.2021 by serotype

Green: Cattle herds, Blue: Swine herds, Yellow: Poultry herds







• 2. Transmission of diseases and the benefits of disease protection

Stress



Immunity











How are diseases transmitted?

Oral transmission



A pig normally swallows the pathogen with contaminated feed or Direct contact water.

Reproductive organs



Transmission via artificial insemination or from a sow to a fetus.

Airborne



A pig inhales the pathogen into their lungs.



Direct contact, for example, between two animals or an animal and the environment.

Blood transmission

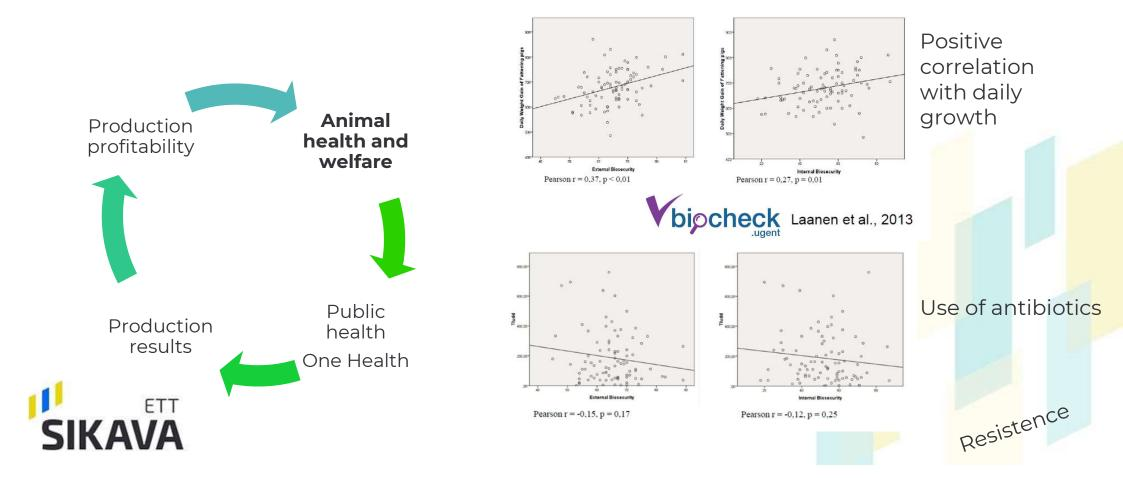


Blood transmission via, for example, used syringes contaminated with infected blood.

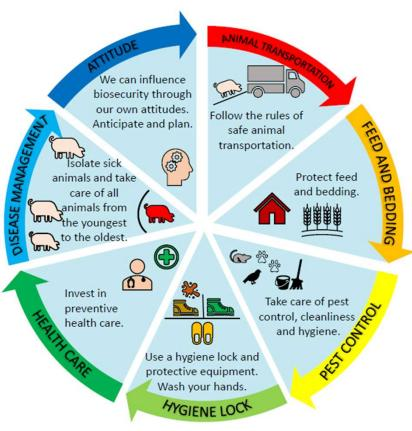




Reasons why good biosecurity is beneficial?







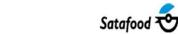
BIOTURVALLISUUS

The aim

is to keep the infection pressure at the farm as low as possible


and break the infection cycle.





3. External biosecurity

 External biosecurity means ways to stop the pathogens from entering or leaving the premises



Transmission routes



- 1. Purchase of animals
- 2.Transportation of animals, carcasses and manure
- 3.Feed, water and equipment
- 4. Visitors and farmworkers
- 5. Vermin and bird control
- 6.Location of the farm

Direct contact between animals is considered the most important route

If the risk happens often, it increases the risk.



Transmission routes

-things where employees have an input

1. Purchase of animals

1. Quarantine



2. Transportation of animals, carcasses and manure

- 1. Loading area
- 2.Cleaning of corridors afterwards if necessary

3.Feed, water and equipment

- 1. Clean and proper handling of feed minimizes the risk for rodents and birds
- 2.Clean equipment



Transmission routes



4. Visitors and farmworkers

1. Use of the hygiene lock and working routines

5. Vermin and bird control

1. Keeping the place tidy

6. Location of the farm





Hygiene lock

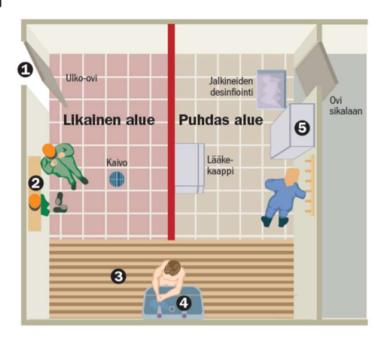
Esimerkki tautisulusta



- Sikalan ovet lukossa.
- Ovessa kyltti, että sisäänpääsy kielletty ilman omistajan lupaa. Kyltissä voi olla omistajan nimi ja puhelinnumero.



 Ulkovaatteet ja kengät säilytetään ja vaihdetaan likaisella alueella.





 ritilä, jonka päällä kävellään vain sukkasillaan.



 Kädet pestään ja/tai desinfioidaan aina ennen puhtaalle alueelle menoa.



 Varusteet pestään ja kuivataan puhtaalla alueella.

Lähde: ETT MT

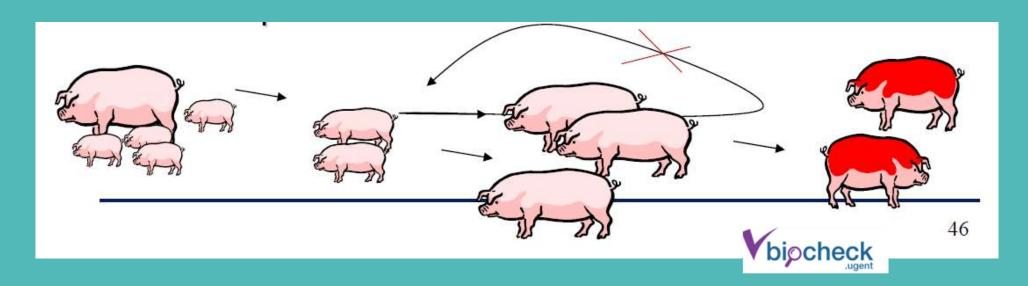


"Clean and dirty area"

- In Finland, the border is usually at the hygiene lock by the door.
- Still the traffic in the yard is often also planned out with different areas for the trucks coming to pick up the carcasses and manure or bringing feed to minimize cross contamination
 - Outside around the farm, follow the employer's instructions on where to enter the premises, where to take the carcasses etc.



4. Internal biosecurity



Internal biosecurity means ways to prevent the spreading of pathogens within the farm

Good internal biosecurity reduces risks

- Diseases can spread from one group to the next in the unit after arrival to the farm
 - If the internal biosecurity is well taken care of, it reduces the risk for the next group of animals getting infected, even though the group before would have been infected.
 - If in one wing in the farm the animals are infected, with good biosecurity the infection could be restricted to that area and most of the animals stay healthy.



Well implemented internal biosecurity also helps when elimination of diseases is needed

- A farm in the national level is lowered to the basic level if salmonella, enzootic pneumonia, mange, swine dysentery, or atrophic rhinitis is detected.
 - Basic level pigs are hard to sell
 - After elimination of the disease, the farm is raised again to the national level.
- Good biosecurity with separate units can make the elimination easier and for example, lessen the number of culled animals or samples that must be taken.



3. All in –all out system

Compartment is filled and emptied all at the same time

- In practice, pigs are usually brought within one to two weeks and then they also leave in in two parts.
- Most important is that the compartment is emptied completely !!!!!!
 - Washing, drying and disinfecting does not work if the compartment is not empty.
 - The transfer of some mikrobes to the next production round can be blocked with the correct system of washing.
 - If pigs are not moved almost at the same time, move them elsewhere so washing can be done properly.



All in-all out starts from the insemination

- Farrowing unit is emptied in one go
- Weaning at the same time → heats at the same time (gilts mix up)
- Weaner compartments "all in all out" at the same time
- Planned before hand that all animals have enough space so that "all in and all out" is possible from start to finish.



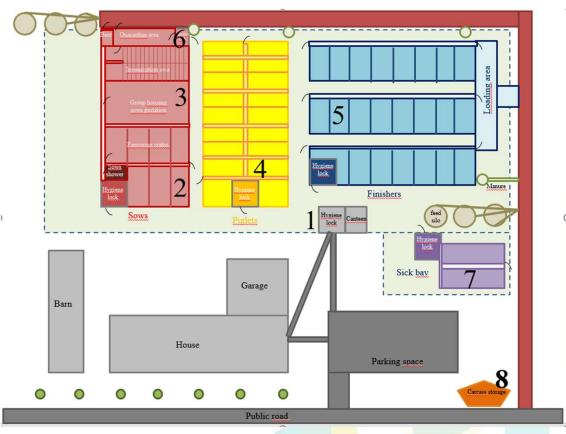
Keep different production phases separate:

Start the day from the youngest, older, quarantine, hospital pen,

carcasses.....

Age groups separately

- Older animals can handle some microbes but transfer them to the younger ones.
- Own equipment in the units
- Start the workday from the most vulnerable, healthy young animals.







Moving piglets and handling equipment

Avoid moving piglets

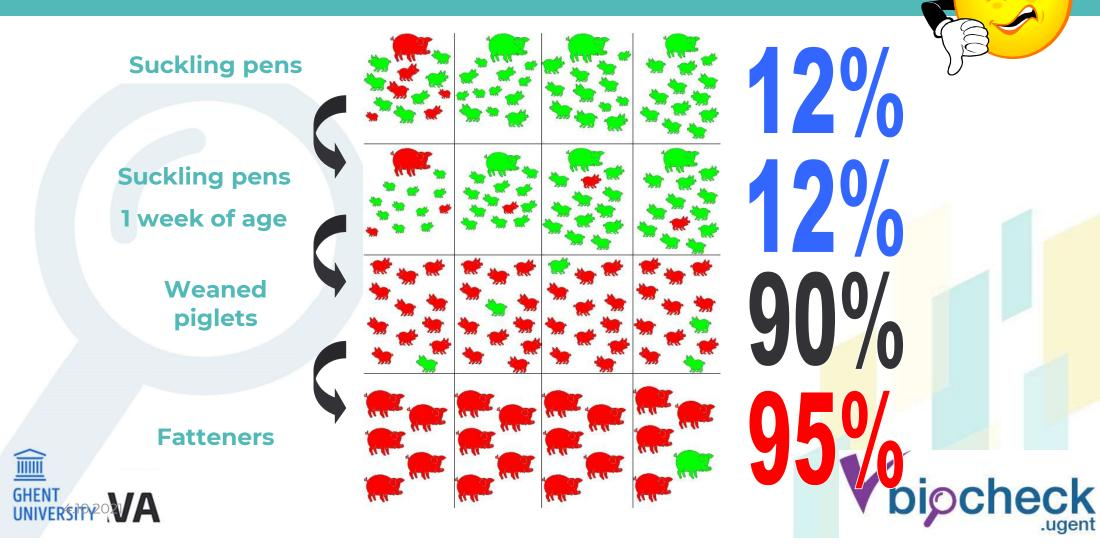
- Is needed to ensure milk for all but often moved more than necessary
- More than once?
- Timing? (colostrum)(fighting, sow rejects, antibodies)

Handling of the piglets

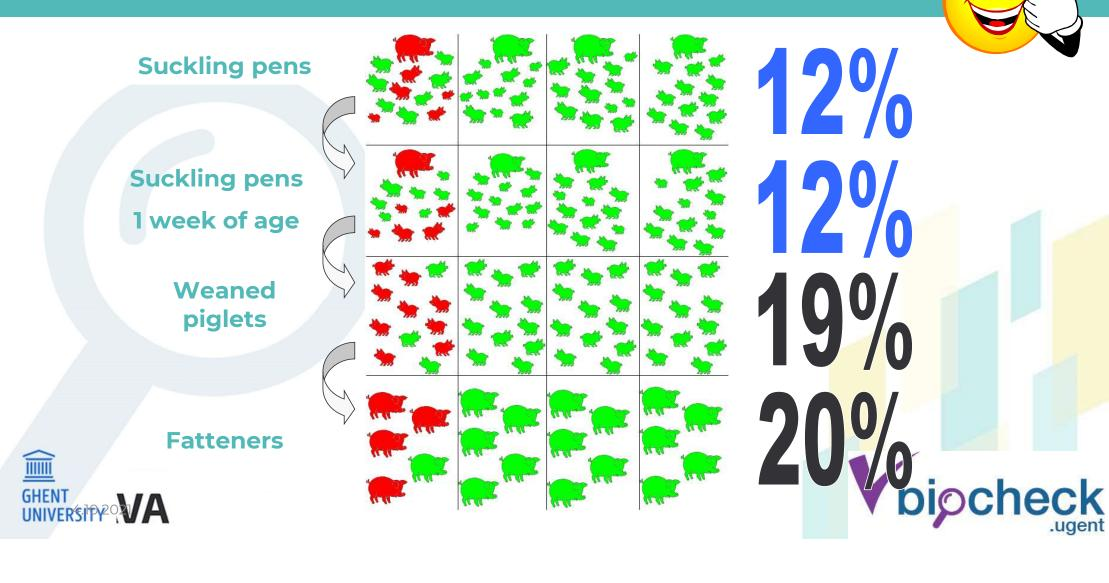
- Teeth, iron, castration, vaccination
- Is the equipment cleaned / disinfected between litters or groups
 - Castration with two blades (other one in disinfectant)



Avoid mixing of piglets



Avoid mixing of piglets



Taking care of the sick



- Use of proper hospital pens when necessary
 - Hospital pens in a different airspace lessen the risk of transmitting the disease to all the other animals
- Animals medicated hygienically according to the vet 's instructions
 - Dose, length, change syringes and needles between different age groups



Good hygiene







- All in all out and washing and disinfecting between production rounds
- Good hygiene related to feedstuff
 - Clean storage areas
 - Cleaning the feeding pipes from time to time
 - Quality of the water
- Clean corridors
- Sterile is not the goal but as low infection pressure as possible



Disease prevention between compartments and different production phases

- Protocols when moving from one compartment to another:
 - Change (clothes) and wash or change boots
 - Wash and /or disinfect hands
 - Order, start the day from the youngest
 - Treat the sick ones last
 - If each compartment has its own hospital pen, treat them last there
- Own equipment for different production phases
- No pets





Manure rakes are washed and disinfected, at least between production rounds

- Color codes help
- Equipment the veterinarian or other people might bring
- Cleaning and disinfecting pig boards
 - Between production rounds
- Syringes and needles not mixed among age groups
- How often are needles changes?
 - Needles are not stored attached to the bottles.









Washing and desinfecting of boots













Optimaalinen pesu- ja desinfektiotulos



- 1. Orgaanisen materiaalin mekaaninen poisto
- · Irtonainen lika poistetaan kolaamalla. Pinttynyt lika liotetaan ennen kolaamista



- 2. Kostutus vedellä ja vaahdotus pesuaineella
- Käyttämällä pesuainetta saadaan lika irtoamaan huomattavasti paremmin kuin pelkällä vedellä



- 3. Pesu painepesurilla
- Huolellinen liotus ja pesuaineen käyttö helpottaa painepesua



- 4. Kuivuminen
- Märälle pinnalle laitettu desinfektioaine laimenee ja sen teho heikkenee



- 5. Desinfektio
- · Huolehdi, että desinfiointiaineen pitoisuus on riittävä



- 6. Kuivuminen ja lämpötilan tasaantuminen
- Osaston täytyy olla kuiva ja lämmin ennen eläinten siirtoa sinne



- 7. Pintapuhtausnäytteenotto
- Pintapuhtausnäytteitä otetaan, kun halutaan tarkistaa pesutulos















- Washing compartments properly between production rounds
- Washing, rinsing, disinfecting, drying
- Does the pen have time to dry before new animals are brought in?
- Washing and disinfection of the corridors after moving pigs

Instruction for employees

- https://www.ruokavirasto.fi/globalas sets/viljelijat/elaintenpito/elaintaudi t/sikatilojentautisuojaus_rv_ett_fi_sv_19.pdf
- In Finnish
- The employer often has biosecurity instructions for employees.

SIKAVA

SIKATILOJEN TAUTISUOJAUS

OHJE SIKATILOJEN TYÖNTEKIJÖILLE

Eläintenhoitaja on avainasemassa tautivastustuksessa. Tutustu tilan tautisuojausohjeisiin ja noudata niitä.

Ruokajätteen syöttäminen tuotantoeläimille on Suomessa kielletty

 Omia eväitä ei sen vuoksi tule viedä tuotantoeläintiloihin. Eläinperäisiä tuotteita (lihaa, munia, maitotuotteita, metsästyssaaliita ine.) ei saa tuoda EU:n ulkopuolelta, ei edes omaan käyttöön

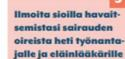
 Poikkeukset löytyvät Ruokaviraston nettisivuilta www.ruokavirasto.fi.

Käytä aina ja kaikissa tilanteissa tautisulkua

- Käytä tuotantoeläintiloissa työnantajan tarjoamia suojavaatteita ja suojajalkineita, jotka vaihdetaan "puhtaan" ja "likaisen" alueen rajalla.
- Ulkona ja tauolla käytetään eri vaatteita ja jalkineita.
- Pese ja desinfioi kädet tuotantotilaan mennessä.

Muista hygieeninen työskentely

 Pese ja desinfioi kädet ja jalkineet aina tarvittaessa ja käsittele rehuja ja ruokintajärjestelmiä puhtaasti, työnantajan ja ETT:n antamien ohjeiden



Muista seuraavat säännöt matkojen suhteen:

- Noudata työnantajan kanssa sopimaasi karenssiaikaa.
- Noudata 48-tunnin sääntöä: jos olet ulkomaan matkalla ollut kontaktissa tuotanto tai harraste-eläimiin, karenssiaika Suomessa ennen töiden aloittamista on 48 h viimeisestä eläinkontaktista.
- Käy saunassa palattuasi matkalta.
- Pese kaikki matkalla käytetyt vaatteet ja puhdista ja desinfioi matkalla käytetyt jalkineet.

Lisätietoja:

www.ruokavirasto.fi www.ett.fi









Instruction for employees

- 1. Feeding food waste to production animals is prohibited in Finland
 - Own snacks can not be brought into the area with animals (often not even to the farm)
- 2. Products of animal origin cannot be brought from outside EU, not even for own use (few exception). Also, restrictions to bringing meat origin products from many EU countries due to ASF.
 - Easier not to bring any meat originated products from any country at all.
- 3. Inform the owner when the animals are sick.
- 4. Always use the hygiene lock at the door
 - Use the work clothes and boots provided by the employer and change at the hygiene lock.
 - Use different clothes outside and during breaks.
 - Wash and disinfect your hands when entering the premises.
- 5. Remember to work hygienically

SIKAVA

- Wash and disinfect your hands and boots when necessary and handle the feed and feeding systems cleanly according to the employer's and ETT advice.
- 11. Remember the 48 h rules and other guidelines when traveling abroad

Instruction in different languages

• https://www.sikava.fi/PublicContent/Instructions



Liitteet

Hae:				
------	--	--	--	--

	Nimi	Kuvaus	Koko (KB)	Lisätty/päivitetty
PDF	ASF muistilista sikalassa työskentelevälle 2015_RU.pdf	Afrikkalainen sikarutto: Lyhyt muistilista, joka kertaa afrikkalaiseen sikaruttoon liittyvät asiat VENÄJÄKSI	259,59 KB	04.11.2015
PDF	ASF muistilista sikalassa työskentelevälle 2015.pdf	Afrikkalainen sikarutto: Lyhyt muistilista, joka kertaa tärkeimmät afrikkalaiseen sikaruttoon liittyvät asiat	47,18 KB	04.11.2015
PDF	ASF muistilista sikalassa työskentelevälle 2015 ET (2).pdf	Afrikkalainen sikarutto: Lyhyt muistilista, joka kertaa tärkeimmät afrikkalaiseen sikaruttoon liittyvät asiat EESTIKSI	49,39 KB	04.11.2015
PDF	ASF muistilista sikalassa työskentelevälle 2015_EN.pdf	Afrikkalainen sikarutto: Lyhyt muistilista, joka kertaa tärkeimmät afrikkalaiseen sikaruttoon liittyvät asiat ENGLANNIKSI	92,25 KB	04.11.2015
PDF	ASF muistilista sikalassa tyoskentelevalle 2015_PL.pdf	Afrikkalainen sikarutto: Lyhyt muistilista, joka kertaa tärkeimmät sikaruttoon liityvät akiat PUOLAKSI	241,31 KB	04.11.2015
PDF	Ohjeet tiloille afrikkalaisen sikaruton torjumiseksi .pdf	Afrikkalainen sikarutto: Ohjeet tiloille afrikkalaisen sikaruton torjumiseksi muuttuneessa Baltian tautitilanteessa 2015	160,52 KB	04.11.2015
PDF	Biocheck_lomake_FI_2019 (002).pdf	Biocheck-lomake	334,79 KB	11.01.2019
PDF	vaatimukset erityistaso 2015.pdf	Erityistaso: Erityistason vaatimukset 1.1.2016 alkaen	185,67 KB	07.12.2015
PDF	liittymisasiakirjaerityistasolle191022.pdf	Erityistaso: Sikavan erityistason liittymisasiakirja	42,45 KB	22.10.2019
PDF	Sikava's treatment codes in english.pdf	Lääkekirjanpito: Sikavan hoitokoodit englanniksi- Sikava`s treatment codes used in medicine bookkeeping	183,21 KB	20.07.2021
PDF	Sikavan hoitokoodit suomeksi.pdf	Lääkekirjanpito: Sikavan hoitokoodit suomeksi	104,69 KB	20.07.2021
PDF	kody_meropriytiy_pcerusski (fi-ru).pdf	Lääkekirjanpito: Sikavan hoitokoodit venäjäksi	102,07 KB	04.11.2015
PDF	Lääkekirjanpidon ohje 2015 FI (2).pdf	Lääkekirjanpito: Sikavan lääkekirjanpidon käyttöohje	425,98 KB	04.11.2015



Take home message

External biosecurity

• Use the hygiene lock!

Internal biosecurity

- Keep different production phases and rounds separate if possible
 - (Clothes), boots, wash hands
 - Equipment
- Inform the owner if the pigs have signs

After being abroad, follow ETT's instruction. No meat products from abroad.







Vera Talvitie vera.talvitie@ett.fi